Report Settings Summary

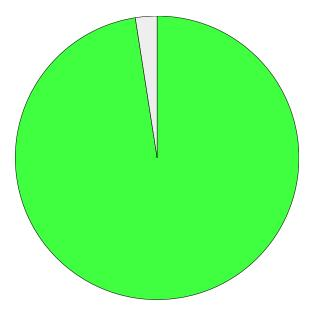
Event	Wheeled Bin Recycling Trial
Total Responses	1,542
Total Respondents	1
Questions	All
Filter	(none)
Pivot	(none)
Document Name	Wheeled bin trial
Created on	2016-09-26 08:31:01
Created by	Tracy Phipps

Q1a	1
Q1b	2
Q2a	3
Q2b	4
Q2b	5
Q3	6
Q4a	7
Q4b	8
Q5a	9
Q5b	10
Q6	11
age	12
age prefer not to say	13
gender	14
gender other	15
gender identification	16

Ethnic Origin	17
Other - please state	19
sexual orientation	20
sexual orientation - other	21
religion / belief	22
religion other	24
day2day limit	25
impairment	26
Impairment - other	27
carer	28
carer for whom	29
care for other	30
armed forces	31
footer	34

Question responses: 1504 (97.54%)

What is your full name?

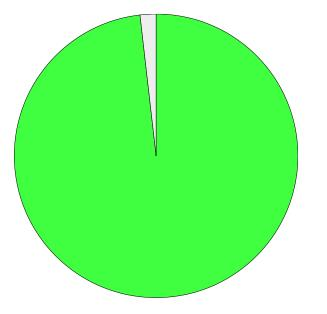


	% Total	% Answer	Count
[Responses]	97.54%	100.00%	1,504
[No Response]	2.46%		38
Total	100.00%	100.00%	1,542

Q1b

Question responses: 1514 (98.18%)

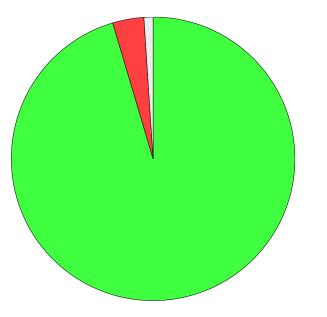
What is your full address?



	% Total	% Answer	Count
[Responses]	98.18%	100.00%	1,514
[No Response]	1.82%		28
Total	100.00%	100.00%	1,542

Question responses: 1526 (98.96%)

Do you find it easier to recycle with a wheelie bin than you did with a black box?

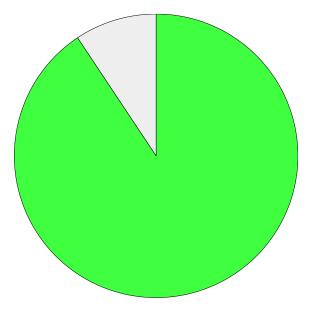


	% Total	% Answer	Count
Yes	95.40%	96.40%	1,471
No	3.57%	3.60%	55
[No Response]	1.04%		16
Total	100.00%	100.00%	1,542

Q2b

Question responses: 1398 (90.66%)

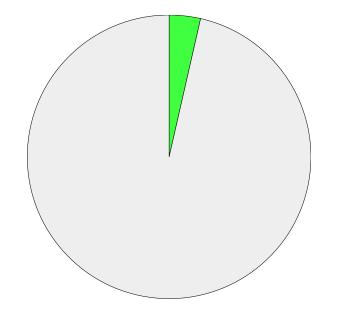
If yes, in what way?



	% Total	% Answer	Count
[Responses]	90.66%	100.00%	1,398
[No Response]	9.34%		144
Total	100.00%	100.00%	1,542

Question responses: 55 (3.57%)

If no, please give further detail?

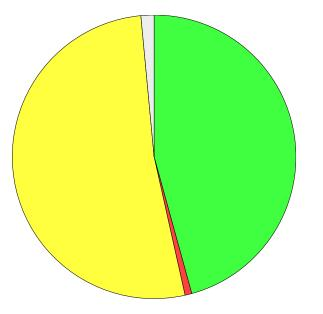


	% Total	% Answer	Count
[Responses]	3.57%	100.00%	55
[No Response]	96.43%		1,487
Total	100.00%	100.00%	1,542

Q3

Question responses: 1519 (98.51%)

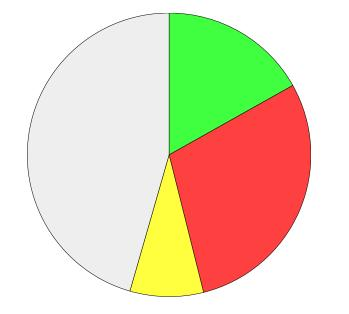
Since the introduction of the wheelie bins, do you recycle more or less than before?



	% Total	% Answer	Count
More	45.72%	46.41%	705
Less	0.78%	0.79%	12
The Same	52.01%	52.80%	802
[No Response]	1.49%		23
Total	100.00%	100.00%	1,542

Question responses: 791 (51.30%)

Are there any issues with using your wheelie bin to recycle?

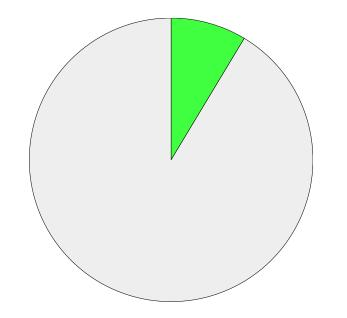


	% Total	% Answer	Frequency	Count
Container Size	16.86%	30.96%	18.03%	278
Separate Glass Containment	29.23%	53.67%	31.26%	482
Other (please specify)	8.37%	15.37%	8.95%	138
[No Response]	45.54%		48.70%	751
Total	100.00%	100.00%	0%	1,649

Q4b

Question responses: 133 (8.63%)

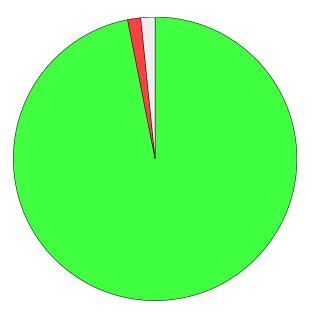
Other



	% Total	% Answer	Count
[Responses]	8.63%	100.00%	133
[No Response]	91.37%		1,409
Total	100.00%	100.00%	1,542

Question responses: 1517 (98.38%)

Would you like the wheelie bin recycling service to continue in your area?

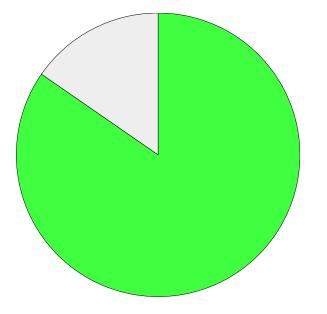


	% Total	% Answer	Count
Yes	96.89%	98.48%	1,494
No	1.49%	1.52%	23
[No Response]	1.62%		25
Total	100.00%	100.00%	1,542

Q5b

Question responses: 1305 (84.63%)

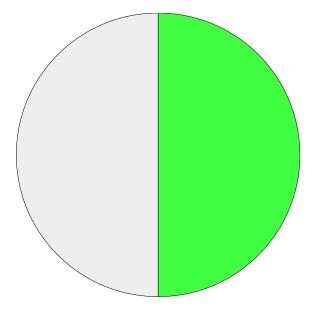
Please tell us why?



	% Total	% Answer	Count
[Responses]	84.63%	100.00%	1,305
[No Response]	15.37%		237
Total	100.00%	100.00%	1,542

Question responses: 771 (50.00%)

Please provide any additional comments or suggestions that you may have below.

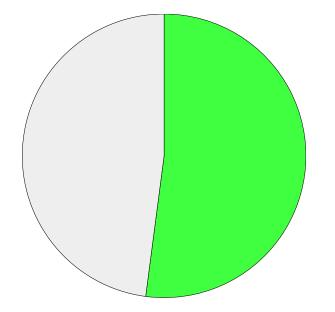


	% Total	% Answer	Count
[Responses]	50.00%	100.00%	771
[No Response]	50.00%		771
Total	100.00%	100.00%	1,542

age

Question responses: 803 (52.08%)

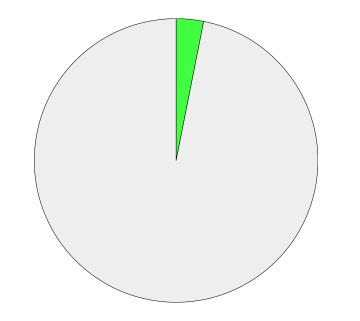
What age are you in years?



	% Total	% Answer	Count
[Responses]	52.08%	100.00%	803
[No Response]	47.92%		739
Total	100.00%	100.00%	1,542

age prefer not to say

Question responses: 48 (3.11%)

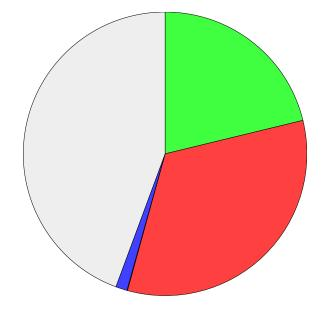


	% Total	% Answer	Count
Prefer not to say	3.11%	100.00%	48
[No Response]	96.89%		1,494
Total	100.00%	100.00%	1,542

gender

Question responses: 858 (55.64%)

What gender are you?

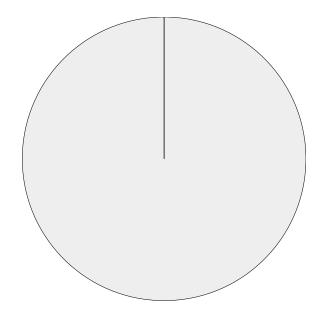


	% Total	% Answer	Count
Male	21.21%	38.11%	327
Female	33.07%	59.44%	510
Other	0.06%	0.12%	1
Prefer not to say	1.30%	2.33%	20
[No Response]	44.36%		684
Total	100.00%	100.00%	1,542

gender other

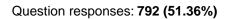
Question responses: 0 (0.00%)

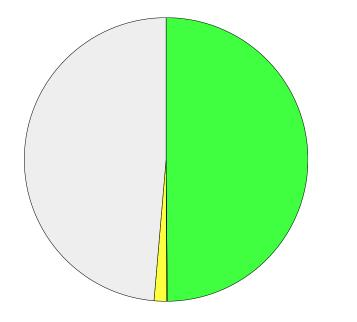
Other, please state:



	% Total	% Answer	Count
[Responses]	0.00%	0%	0
[No Response]	100.00%		1,542
Total	100.00%	0%	1,542

gender identification





	% Total	% Answer	Count
Yes	49.87%	97.10%	769
No	0.06%	0.13%	1
Prefer not to say	1.43%	2.78%	22
[No Response]	48.64%		750
Total	100.00%	100.00%	1,542

17

Ethnic Origin

	% Total	% Answer	Count
White			
English / Welsh / Scottish / Northern Irish / British	50.58%	91.55%	780
lrish	0.06%	0.12%	1
Gypsy or Irish Traveller	0.00%	0.00%	0
Any other White background	1.62%	2.93%	25
Asian or Asian British			
Bangladeshi	0.06%	0.12%	1
Indian	0.39%	0.70%	6
Pakistani	0.19%	0.35%	3
Chinese	0.13%	0.23%	2
Any other Asian Background	0.19%	0.35%	3
Black or Black British			
African	0.19%	0.35%	3
Caribbean	0.00%	0.00%	0

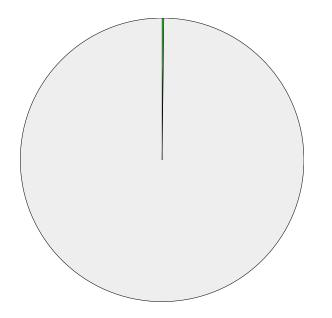
Question responses: 852 (55.25%)

	% Total	% Answer	Count
Any other Black background	0.00%	0.00%	0
Mixed			
Asian & White	0.13%	0.23%	2
Black African & White	0.00%	0.00%	0
Black Caribbean & White	0.00%	0.00%	0
Any other mixed background	0.06%	0.12%	1
Other Ethnic Group			
Arab	0.00%	0.00%	0
Any other ethnic group	0.19%	0.35%	3
Prefer not to say			
Prefer not to say	1.43%	2.58%	22
[No Response]	44.75%		690
Total	100.00%	100.00%	1,542

Other - please state

Question responses: 3 (0.19%)

Other background (please give details)

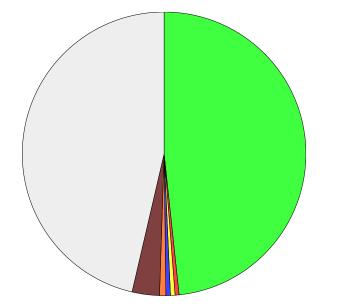


	% Total	% Answer	Count
[Responses]	0.19%	100.00%	3
[No Response]	99.81%		1,539
Total	100.00%	100.00%	1,542

sexual orientation

Question responses: 827 (53.63%)

Which of the following best describes your sexual orientation?

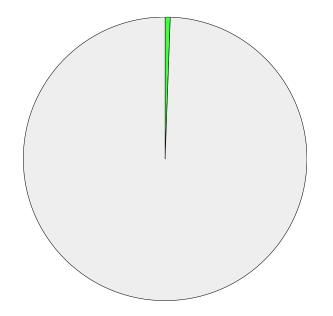


	% Total	% Answer	Count
Heterosexual / Straight	48.31%	90.08%	745
Lesbian / Gay woman	0.45%	0.85%	7
Gay man	0.52%	0.97%	8
Bisexual	0.52%	0.97%	8
Other	0.71%	1.33%	11
Prefer not to say	3.11%	5.80%	48
[No Response]	46.37%		715
Total	100.00%	100.00%	1,542

sexual orientation - other

Question responses: 9 (0.58%)

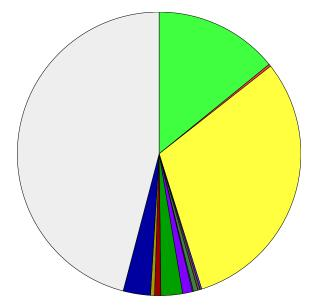
Other - please state:



	% Total	% Answer	Count
[Responses]	0.58%	100.00%	9
[No Response]	99.42%		1,533
Total	100.00%	100.00%	1,542

religion / belief

What is your religion or belief?



	% Total	% Answer	Count
I have no particular religion	14.14%	26.14%	218
Buddhist	0.26%	0.48%	4
Christian	30.74%	56.83%	474
Hindu	0.19%	0.36%	3
Jain	0.00%	0.00%	0
Jewish	0.26%	0.48%	4
Muslim	0.52%	0.96%	8
Pagan	0.13%	0.24%	2
Sikh	0.00%	0.00%	0
Agnostic	1.10%	2.04%	17
Atheist	2.46%	4.56%	38
Other	0.71%	1.32%	11
Other philosophical belief	0.45%	0.84%	7

Question responses: 834 (54.09%)

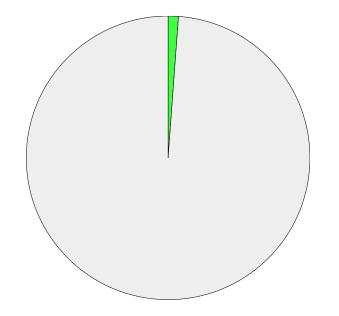
22

	% Total	% Answer	Count
Prefer not to say	3.11%	5.76%	48
[No Response]	45.91%		708
Total	100.00%	100.00%	1,542

religion other

Question responses: 18 (1.17%)

Other - please state:

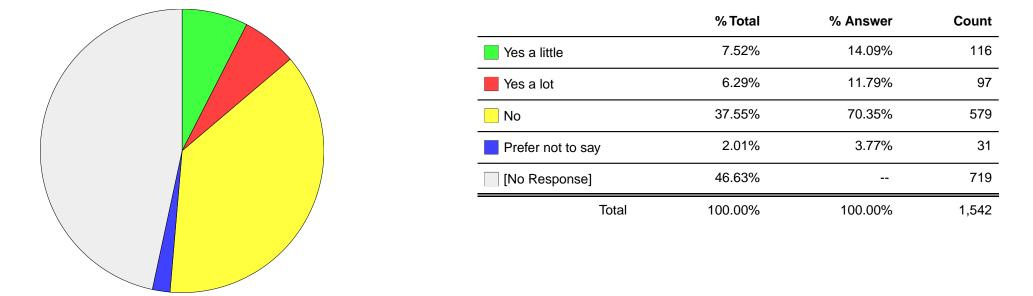


	% Total	% Answer	Count
[Responses]	1.17%	100.00%	18
[No Response]	98.83%		1,524
Total	100.00%	100.00%	1,542

day2day limit

Question responses: 823 (53.37%)

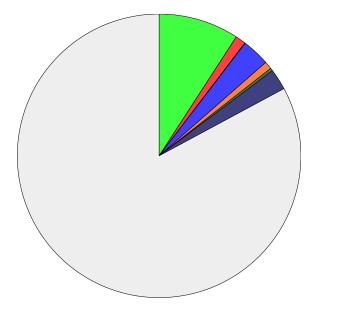
Are your day-to-day activities limited because of a health problem or disability which has lasted, or is expected to last, at least 12 months?



impairment

Question responses: 203 (13.16%)

Please state the type of impairment which applies to you. If you have more than one impairment please indicate all that apply. If none of the categories apply, please mark 'other' and state.

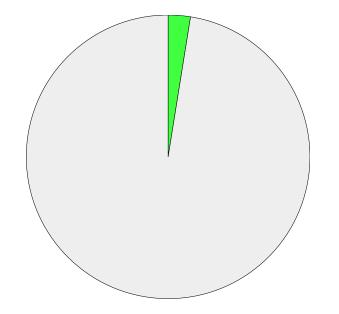


	% Total	% Answer	Frequency	Count
Physical Impairment	9.16%	53.43%	9.60%	148
Sensory Impairment	1.18%	6.86%	1.23%	19
Learning Disability / Difficulty	0.06%	0.36%	0.06%	1
Long-standing Illness	3.16%	18.41%	3.31%	51
Mental Health Condition	0.87%	5.05%	0.91%	14
Autistic Spectrum	0.00%	0.00%	0.00%	0
Developmental Condition	0.31%	1.81%	0.32%	5
Other	2.41%	14.08%	2.53%	39
[No Response]	82.86%		86.84%	1,339
Total	100.00%	100.00%	0%	1,616

Impairment - other

Question responses: 39 (2.53%)

Other - please state:

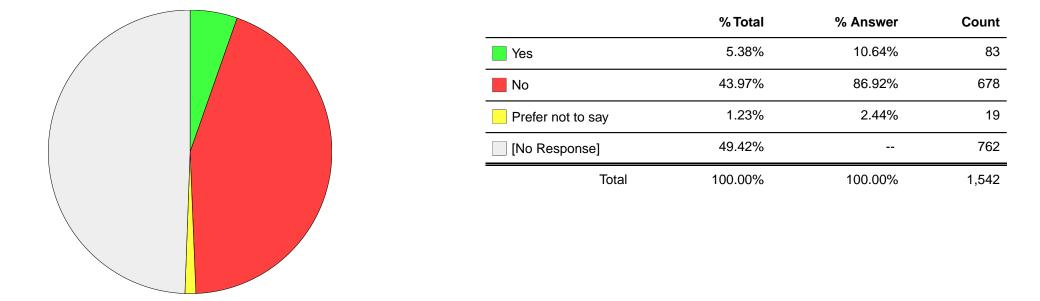


	% Total	% Answer	Count
[Responses]	2.53%	100.00%	39
[No Response]	97.47%		1,503
Total	100.00%	100.00%	1,542

carer

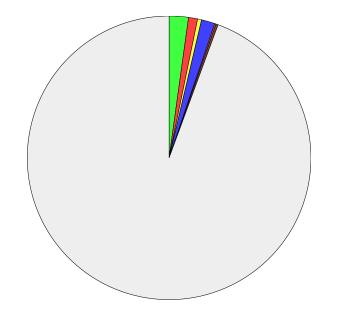
Question responses: 780 (50.58%)

A carer provides unpaid support to family or friends who are ill, frail, disabled or have mental health or substance misuse problems.



carer for whom

If yes, do you care for a?



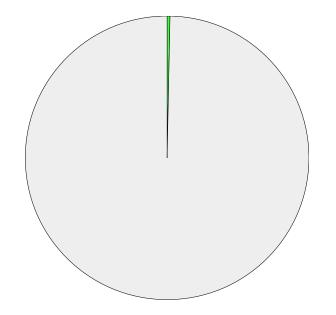
	% Total	% Answer	Frequency	Count
Parent	2.19%	39.08%	2.20%	34
Child with special needs	1.03%	18.39%	1.04%	16
Other family member	0.45%	8.05%	0.45%	7
Partner / spouse	1.55%	27.59%	1.56%	24
Friend	0.13%	2.30%	0.13%	2
Other	0.26%	4.60%	0.26%	4
[No Response]	94.39%		94.88%	1,463
Total	100.00%	100.00%	0%	1,550

Question responses: 79 (5.12%)

care for other

Question responses: 5 (0.32%)

Other - please give details:



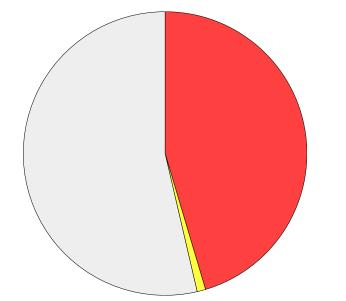
	% Total	% Answer	Count
[Responses]	0.32%	100.00%	5
[No Response]	99.68%		1,537
Total	100.00%	100.00%	1,542

armed forces

Question responses: 768 (49.81%)

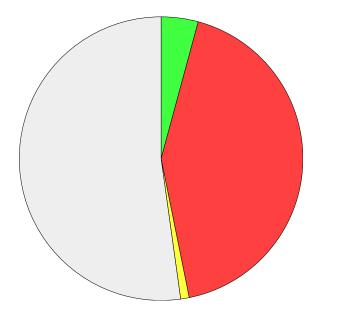
Are you currently serving in the UK Armed Forces? (this includes reservists or part-time service, eg: Territorial Army)

Question responses: 715 (46.37%)



	% Total	% Answer	Count
Yes	0.00%	0.00%	0
No	45.40%	97.90%	700
Prefer not to say	0.97%	2.10%	15
[No Response]	53.63%		827
Total	100.00%	100.00%	1,542

Have you ever served in the UK Armed Forces?



	% Total	% Answer	Count
Yes	4.22%	8.82%	65
No	42.61%	89.15%	657
Prefer not to say	0.97%	2.04%	15
[No Response]	52.20%		805
Total	100.00%	100.00%	1,542

Question responses: 737 (47.80%)

Question responses: 694 (45.01%)

Are you a member of a current or former serviceman or woman's immediate family / household?

	% Total	% Answer	Count
Yes	1.36%	3.03%	21
No	42.61%	94.67%	657
Prefer not to say	1.04%	2.31%	16
[No Response]	54.99%		848
Total	100.00%	100.00%	1,542

footer

There is no data to display for this question